


# **ENERGY GENERATION**

# **GSW510V**



Main Features		
Frequency	Hz	50
Voltage	V	400
Power factor	cos ф	8.0
Phase and connection		3

Power Rating		
Standby power LTP	kVA	505.89
Standby power LTP	kW	404.71
Prime power PRP	kVA	455.42
Prime power PRP	kW	364.34

#### Ratings definition (According to standard ISO8528 1:2005)

#### PRP - Prime Power:

It is defined as being the maximum power which a generating set is capable of delivering continuously whilst supplying a variable electrical load when operated for an unlimited number of hours per year under the agreed operating conditions with the maintenance intervals and procedures being carried out as prescribed by the manufacturer. The permissible average power output over 24 h of operation shall not exceed 70 % of the prime power.

#### **LTP** - Limited-Time running Power:

It is defined as the maximum power available, under the agreed operating conditions, for which the generating set is capable of delivering for up to 500 h of operation per year (whose no more than 300 for continuative use) with the maintenance intervals and procedures being carried out as prescribed by the manufacturers. No overload capability is available.

Engine specifications		
Engine manufacturer		Volvo
Model		TAD1345GE
Version		50 Hz
Exhaust emission level		Stage II
Engine cooling system		Water
Nr. of cylinder and disposition		6 in line
Displacement	cm <sup>3</sup>	12780
Aspiration		Turbocharged intercooled
Speed governor		Electronic
Prime gross power PRP	kW	398
Maximum gross power LTP	kW	441
Oil capacity	I	36
Coolant capacity	1	44
Fuel		Diesel
Specific fuel consumption @ 75% PRP	g/kWh	197
Specific fuel consumption @ PRP	g/kWh	196
Starting system		Electric
Starting engine capability	kW	7
Electric circuit	V	24



#### **ENGINE EQUIPMENT**

#### Standards

The engine performance corresponds to ISO 3046, BS 5514 and DIN 6271. Power output guaranteed within 0 to +2% att rated ambient conditions at delivery. Ratings are based on ISO 8528. Engine speed governing in accordance with ISO 3046/IV, class A1 and ISO 8528-5 class G3

#### **Engine and block**

- Optimized cast iron cylinder block with optimum distribution of forces
- Wet, replaceable cylinder liners
- Crankshaft induction hardened bearing surfaces and fillets with seven bearings for moderate load on main and high-end bearings
  • Keystone top compression rings for long service life
- Replaceable valve guides and valve seats
- Tapered connecting rods for increased piston lifetime
  Over head camshaft and four valves per cylinder

#### Fuel system

- Electronic unit injectors
   Fuel prefilter with water separator and waterin-fuel indicator / alarm
   Fine fuel filter with manual feed pump and fuel pressure switch

# Lubrication system

- · Full flow oil cooler
- Full flow disposable spin-on oil filter, for extra high filtration
- Gear type lubricating oil pump, gear driven by the transmission

- Cooling system

   Efficient cooling with accurate coolant control through a water distribution duct in the cylinder block. Reliable sleeve thermostat with minimum pressure drop
- Belt driven coolant pump with high degree of efficiency

Alternator Specifications		
Brand		Mecc Alte
Model		ECO40-3S/4
Voltage	V	400
Frequency	Hz	50
Power factor	cos ф	0.8
Poles		4
Туре		Brushless
Voltage regulation system		Electronic
Standard AVR		DER1-A
Voltage tolerance	%	1
Efficiency @ 75% load	%	94.2
Class		Н
IP protection		21



#### Mechanical structure

Robust mechanical structure which permits easy access to the connections and components during routine maintenance check-ups.

#### Voltage regulator

Voltage regulation with DER 1. The digital DER 1 is a Digital controlled regulator, based on DSP (Digital Signal Processor) that combines function as Voltage Regulation and Alternator Protections and Diagnostic into a very small single board.

Voltage supply: 40Vac+270Vac

Maximum continuous output current: 4Adc

Frequency range: 12Hz÷72Hz

Single phase sensing automatic recognition

Average value of voltage regulation

Voltage regulation range (sensing) from 75Vac to 300Vac

Precision of voltage regulation: ± 1% from no-load to nominal load in static condition, with any power factor and for frequency variations ranging from -5% to +20% of the nominal value.

Precision of voltage regulation: ± 0,5% in stabilized conditions (load, temperature).

Transient voltage drop and overvoltage within ± 15%

Voltage recovery time within ± 3% of the value set, in less than 300 msec.

Underspeed protection with adjustable threshold and slope

Overvoltage and undervoltage alarms

Excitation overcurrent protection with delayed intervention

Allarm conditions storage (type of alarm, number of events, duration of the last event, total time) Memorization of the regulator operation time

#### Windings / Excitation system

Windings / Excitation system
Generator stator is wound to 2/3 pitch. This eliminates triplen (3rd, 9th, 15th ...) harmonics on the voltage waveform and is found to be the optimum design for trouble-free supply of non-linear loads. The 2/3 pitch design avoids excessive neutral currents sometimes seen with higher winding pitches. MAUX (Standard): The MAUX MeccAlte Auxiliary Winding is a separate winding within the main stators that feeds the regulator. This winding enables to take an overload of 300% forced current (short circuit maintenance) for 20 seconds. This is ideal for motor starting requirements. PMAUX (optional): Alternator can be equipped with the optional PMAUX (Permanent Magnet Generator) which matches the performance and is capable of supporting both linear and distorted loads.

#### Insulation / Impregnation

Insulation is of class H standard. Impregnation is made with premium tropicalised epoxy resins by dipping and dripping. High voltage parts are impregnated by vacuum, so the insulation level is always very good. In the high-power models, the stator windings undergo a second insulation process. Grey protection is applied on the main and exciter stator to give enhanced protection.

#### Reference standards


Alternator manufactured according to , and complies with , the most common specification such as CEI 2-3, IEC 34-1, EN 60034-1, VDE 0530, BS 4999-5000, CAN/CSA-C22.2 No14-95-No100-95.



# Genset equipment

# BASE FRAME MADE OF WELDED STEEL PROFILE, COMPLETE WITH:

- Anti-vibration mountings properly sized
- Welded or Screwed support legs. (according to canopy size)



# PLASTIC FUEL TANK WITH THE FOLLOWING COMPONENT:

- Filler neck
- Air breather (ventilation pipe)
- · Minimum fuel level sensor



# **MANUAL OIL DRAININ PUMP:**

· Oil draining facilities

#### **ENGINE COMPLETE WITH:**

- Battery
- · Liquids (no fuel)



# PROTECTIONS:

• Moving and rotating parts protection against accidental contacts



# LIFTING:

· Lifting points frame structure.

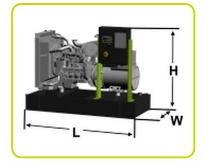


# **EXAUST (STANDARD):**

• Industrial silencer (loose)



Dimensional data		
Length	(L) mm	3300
Width	(W) mm	1400
Height	(H) mm	1917
Dry weight	Kg	3180
Fuel tank capacity	I	636



Autonomy		
Running time @ 75% PRP	h	9.04
Running time @ 100% PRP	h	6.85

Installation data		
Exhaust gas flow @ PRP	m³/min	77
Exhaust gas temperature @ LTP	°C	490

Data Current		
Battery capacity	Ah	155
MAX current	Α	730.21
Circuit breaker	Α	800

Control panel availability	
AUTOMATIC CONTROL PANEL	ACP
MODULAR PARALLEL PANEL	MPP

# **ACP - Automatic control panel**

Mounted on the genset, complete with digital control unit AC03 for monitoring, control and protection of the generating set, protected through door with lockable handle

#### **DIGITAL INSTRUMENTATION (through AC-03)**

- Generating set voltage (3 phases)
- · Mains voltage
- Generating set frequency
- Generating set current (3 phases)
- Battery voltage
- Power (kVA kW kVAr)
- Power factor Cos φ
- Hours-counter
- Engine speed r.p.m.
- Fuel level (%)
- Engine temperature (depending on model)

#### **COMMANDS AND OTHERS**

- Four operation modes: OFF Manual starting Automatic starting Automatic test
- Pushbutton for forcing Mains contactor or Genset contactor
- Push-buttons: start/stop, fault reset, up/down/page/enter selection
- · Remote starting availability
- DC system disconnection switch
- Acoustic alarm
- Automatic battery charger
- RS232 Communication port
- Settable PASSWORD for protection level

#### **PROTECTIONS WITH ALARM**

- Engine protections: low fuel level, low oil pressure, high engine temperature
- Genset protections: under/over voltage, overload, under/over frequency, starting failure, under/over battery voltage

# PROTECTIONS WITH SHUTDOWN

- Engine protections: low fuel level, low oil pressure, high engine temperature
- Genset protection: under/over voltage, overload, under/over battery voltage, battery charger failure
- Circuit breaker protection: III poles
- · Earth Fault included in the control unit

#### **OTHERS PROTECTIONS**

• Emergency stop button









#### **OUT PUT PANEL ACP**

Plinth row for connection from ACP to LTS panel.	
Predisposed for remote control optional:	RCG
External Terminal Board (ETB)	Standard
Socket kit	Optional



# MPP - Modular parallel panel

Mounted on the genset, complete with digital control unit IG-NTC for monitoring, control, protection and load sharing for both single and multiple gen-sets operating in standby or parallel modes (up to 32 gen-sets in island).

#### **DIGITAL INSTRUMENTATION (through IG-NTC control unit)**

- · Mains: voltage, Intensity, Frequency.
- · Mains kW kVAr -Power factor Cos f.
- · Genereting set voltage (3 phases).
- · Generating set frequency.
- Generating set current (3 phases).
- Generating set Power (kVA kW kVAr).
- Generating set Power factor Cos f.
- · Generating set kWh and kVAh.
- · Battery voltage.
- · Hours-counter.
- Engine speed r.p.m.
- Fuel level (%).
- Engine temperature (depending on model).
- Oil pressure (depending on model).

#### **COMMAND AND OTHERS**

- · Graphical display 128x64 pixels.
- Operation modes: OFF AMF function Single Parallel to mains Island application -Single Parallel to Mains AMF application - Mulitple parallel genset Island application.
- Pushbutton for forcing Mains Breaker/contactor or Genset Breaker/contactor.
- Push-buttons: start/stop, fault reset, up/down/page/enter selection.
- Multiple parallel and Power Management operation with digital load AVR sharing.
- Automatic synchronizing and power control (via speed governoer or ECU)
- · Baseload Import/Export and Peak shaving
- Voltage and PF control (AVR).
- Configurable digital I/O (12/12) and analogue inputs (3).
- Integrate PLC programmable functions.Event-based history (up to 500records).
- Selectable measurment range 120/277V and 0-1/0-5A.
- Remote starting and Blocking signal availability.
- · DC system disconnection switch.
- · Acoustic alarm.
- · Automatic battery charger.
- 2xRS232/RS485/USB Comuncation ports.
- Setable PASSWORD for protection level.

#### PROTECTION WITH ALARM AND SHUTDOWN

- Engine protections: low fuel level, low oil pressure, high engine temperature.
- · Genset protections: under/over voltage, overload, under/over frequency, starting failure, under/over battery voltage
- · Others: overcurrent, shortcircuit, reverse power, Earth fault









# OTHERS PROTECTION:

- · Circuit breaker protection: IV poles Motorized.
- Emergency stop button.

#### **OUT PUT PANEL MPP**

Multi-pin connectors (in and out ) for parallel with other generators	n	2
Connecting cable with 2 connectors multipin (length 10m)	n	1
ETB External terminal board		ETB



# Supplements:

Only Available when order

# **CONTROL PANEL SUPPLEMENT**

RCG - Various supplements for remote controls - available for models:	ACP MPP
TLP - Various supplements for remote signals - available for models:	ACP MPP
ADI - Adjustable Differential Intensity - available only for models:	ACP
TIF - IV Poles Circuit Breaker instead of III - available for models:	ACP



# Socket kit

Kit SKB or Kit SKC (for total n. 4 socket) - avaliable for model:		ACP
Individual CB and Earth Fault protection		
3P+N+T 400V 63A	n	1
3P+N+T CEE 400V 32A	n	1
3P+N+T CEE 400V 16A	n	1
230V/16A SCHUKO	n	1
With version SKB:		
With version SKC:		
400V/125A 3P+N+T CEE	n	1



# **GENSET EQUIPMENT**

LPT - Leak Proof Tray	
AFP - Automatic Fuel Pump	ACP MPP
KRT- Kit Rental for HEI gensets which includes: 3-way fuel valve, battery switch	

# **ENGINE SUPPLEMENTS**

PHS - Coolant Pre-Heating System - available for models: ACP N
--

# **Accessories**

Items available as accessory equipment

RES - Residential silencer

FEC - Flexible Exhaust Compensator Bellow and flanges

#### LTS - LOAD TRANSFER SWITCH - Accessories ACP

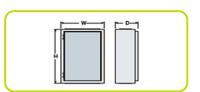
Automatic under-load change-over (AC22, AC23) from and to any of positions "1", "0", "2" both electrical and manual (emergency change-over), transfer function with direct transition from position "1" to position "2" and vice versa.

- Safety: locking by padlock preventing any electrical or manual operation, key lock for the selection of electrical or manual operation. Quick operating time from pos. "1" to "2" and vice versa.
- Easy and fast electrical connections by means of terminal blocks of quick connection type.
- Conformity to standards: IEC 60947-1 IEC 60947-3, CEI EN 60947-1 / CEI EN 60947-3IEC 439-1, CEI EN 60439-1IEC 204-1, CEI EN 60204-1, VDE 0660 Teil 107



#### **NOMINAL CURRENT & DIMENSIONS PANEL LTS (standard\*)**

Α	800
(W) mm	1000
(H) mm	800
(D) mm	400
(D)	mm



Printed on 19/05/2015 (ID 1666)

