



# **GENERATING SET GE 8000 BBT**

The images are for reference



POWER RATINGS		
* Stand-by three-phase power	8 kVA (6.4 kW) / 400V / 11.5A	
* PRP three-phase power	7 kVA (5.6 kW) / 400V / 10.1A	
* COP three-phase power	/	
* PRP single-phase power	4 kVA / 230V / 17.3A	
Frequency	50 Hz	
Cos φ	0.8	

<sup>\*</sup> Output powers according to ISO 8528

#### **FEATURES**

- Manual recoil
- Engine shut down for low oil level
- Output sockets: 1x 400V 16A 3P+N +T CEE 1x 230V 16A 2P+T CEE
- · Circuit breaker
- · Protective frame
- Silenced
- Portable
- · Meets EC directives of safety









Valid declared powers up to the followings environmental conditions: temperature 25°C, altitude 100 meters above sea level)

LTP stand-by power: Maximum available power for use with vAirble loads for a yearly number of hours limited at 500 h. No overload is admitted.

**PRP power**: Continue power with variable loads. Maximum power for use with variable loads for a yearly illimited nubers of hours.

**COP power**: COP Power: continuous power with constant load. Maximum power for use with constant loads for a yearly unlimited numbers of hours.

### 3000 RPM ENGINE

4-Stroke, Ohv, Natural Aspirated	
Model	B&S - XR2100
* Stand-By net power	8.1 kWm (11 hp)
* PRP net power	7.3 kWm (10 hp )
* COP net power	/
Cylinders/ Displacement	1 / 420 cm <sup>3</sup> (0,42 lt.)
Bore / Stroke	90 / 66 (mm)
Compression ratio	/
BMEP (Brake Mean Effective Pressure : LTP - PRP)	/
Speed governor type	Mechanical
FUEL CONSUMPTION	
110 % (Stand-By power)	4 lt./h
100 % of PRP	3.6 lt./h
75 % of PRP	2.7 lt./h
50 % of PRP	1.8 lt./h
COOLING SYSTEM	Air
Total system cap only engine	/
Fan air flow	/
LUBRIFICATION SYSTEM	
Total oil system capacity	/
Oil capacity in sump	1.1 lt.
Oil consumption at full load	/

<sup>\*</sup> Output powers according to ISO 3046-1

EXHAUST SYSTEM	
Maximum exhaust gas flow	/
Max. exhaust gas temp.	1
Maximum back pressure	/
External diameter exhaust pipe	/
ELECTRICAL SYSTEM	/
Starter motor power	1
Battery charging alternator cap.	/
Cold star	/
Cold start aids	/
AIR FILTER	Dry
Combustion air flow	/
HEAT REJECTED AT FULL LOAD	
To exhaust system	/
To water and oil	/
Radiated to room	/
To charge cooler	/



### **A**LTERNATOR

SYNCHRONOUS, THREE-PHASE, SELF-EXCITED, SELF-REGULATED	
Continuos power	7 kVA
Stand-By power	7.7kVA
Tensione three-phase	400 Vac
Frequency	50 Hz
Cos φ	0.8
Model A.V.R.	/
Voltage regulation acc	± 4 %
Sustained short circuit current	3 ln
Transient dip (100% load)	< 15 %
Recovery time	/
Efficiency at 100% load	80.5 % (400V - Cos φ 1)
Insulation	Class H
Connection - Terminals	Series - N°6
Electromagnetic compatibility (R.F.I. suppr.)	EN55011
Waveform distorsion - THD	< 4 %
Thelephone interference - THF	/

REACTANCES (7 KVA - 400 V)	
Direct axis synchronuos - Xd	270 %
Direct axis transient - X'd	20 %
Direct axis subtransient - X"d	6.5 %
Quadrature axis synchronuos Xq	150 %
Quadr. axis subtransient - X"q	/
Negative sequence - X2	/
Zero sequence - X0	/
TIME CONSTANTS	
Transient - T'd	33 ms
Subtransient - T"d	5.5 ms
Open circuit - T'do	450ms
Armature - Ta	/
Short-circuit ratio Kcc	0.60
IP protection degree	IP 23
Cooling air flow	0.06/ m³/sec
Coupling - Bearing	Direct J609b - N°1

### GENERAL SPECIFICATION

Tank capacity	6.6 lt.
Running time (75% of PRP)	2.5 h
Start battery	/
IP protection degree	IP 23

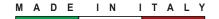
* Acoustic power LwA (pressure LpA)	99 dB(A) (74 dB(A) @ 7m)
Performance class	G2

<sup>\*</sup> Acoustic power according to European Directive 2000/14/CE

## CONTROL PANEL

- Output sockets: 1x 400V 16A 3P+N +T CEE 1x 230V 16A 2P+T CEE
- Voltmeter
- Circuit breaker
- Earth terminal (PE)





# **WEIGHT - DIMENSIONS AND ACCESSORIES**

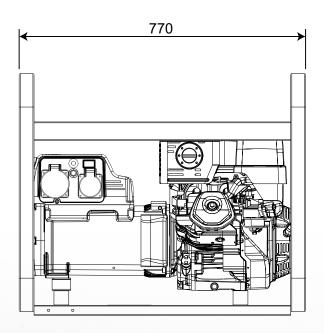


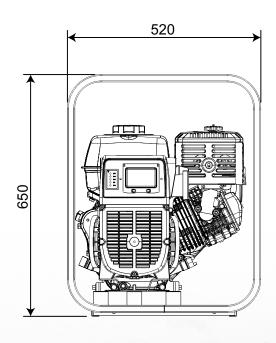
DRY WEIGHT OF MACHINE:

Generating set reSocketsnted may include optional accessories.



**DIMENSIONS PICTURE** 







· Earthing kit

Moving trolley CM8

OPTIONS ON REQUEST



**VERSIONS ON REQUEST** 



**FACTORY INSTALLATION OPTIONS** 

• ELCB-GFI (Ground Fault Interruptor)

#### GENERAL INFORMATION

### **COMPLIANCE GENERATING SETS WITH EC DIRECTIVES AND STANDARDS**

2006/42 / EC (Machines Directive)

2014/35 / EU (Low Voltage Directive)

2014/30 / EU (EMC Directive)

2000/14 / EC (Directive Acoustic Emission for machines for use outdoors)

ISO 8528 (Reciprocating internal combustion engine driven alternating current generating sets )



ISO 9001:2008 - Cert. 0192

#### WARRANTY

All devices are covered by the manufacturer's warranty.

The company reserves the right to change this specification without notice. For further information please contact the sales department. © MOSA - Viale Europa, 59 - 20090 Cusago (Milano) - Italy -phone +39-0290352.1 - fax + 39-0290390466 E-mail: info@mosa.if Web site: www.mosa.it

