


# **ENERGY GENERATION**

## GSW80P



Main Features		
Frequency	Hz	50
Voltage	V	400
Power factor	cos ф	0.8
Phase and connection		3

Power Rating		
Standby power LTP	kVA	83.00
Standby power LTP	kW	66.40
Prime power PRP	kVA	78.00
Prime power PRP	kW	62.40

## Ratings definition (According to standard ISO8528 1:2005)

#### PRP - Prime Power:

this defined as being the maximum power which a generating set is capable of delivering continuously whilst supplying a variable electrical load when operated for an unlimited number of hours per year under the agreed operating conditions with the maintenance intervals and procedures being carried out as prescribed by the manufacturer. The permissible average power output over 24 h of operation shall not exceed 70 % of the prime power.

## **LTP** - Limited-Time running Power:

It is defined as the maximum power available, under the agreed operating conditions, for which the generating set is capable of delivering for up to 500 h of operation per year (whose no more than 300 for continuative use) with the maintenance intervals and procedures being carried out as prescribed by the manufacturers. No overload capability is available.

Engine specifications		
Engine manufacturer		Perkins
Model		1104A-44TG2
Version		50 Hz
Exhaust emission level		Non Emission Certified
Engine cooling system		Water
Nr. of cylinder and disposition		4 in line
Displacement	cm <sup>3</sup>	4400
Aspiration	-	Turbocharged
Speed governor	-	Mechanical
Prime gross power PRP	kW	73.4
Maximum gross power LTP	kW	80.7
Oil capacity	I	8
Lube oil consumption @ PRP (max)	%	0.15
Coolant capacity	I	13
Fuel	-	Diesel
Specific fuel consumption @ 75% PRP	g/kWh	213.6
Specific fuel consumption @ PRP	g/kWh	214
Starting system	-	Electric
Starting engine capability	kW	3
Electric circuit	V	12



## **Engine Equipment**

## **Standards**

The above ratings represent the engine performance capabilities to conditions specified in ISO 8528/1, ISO 3046/1:1986, BS 5514/1

## **Fuel system**

Rotary type pump

## Lube oil system

Wet steel sump with filler and dipstick

## Filter

- Fuel filter
- Air filter
- Oil filter

## Cooling system

- Mounted radiator
- Thermostatically-controlled system with belt driven coolant pump and pusher fan

Alternator Specifications		
Brand		Mecc Alte
Model		ECO/P32-3L/4
Voltage	V	400
Frequency	Hz	50
Power factor	cos ф	0.8
Poles		4
Туре		Brushless
Voltage regulation system		Electronic
Standard AVR		DSR
Voltage tolerance	%	1.5
Efficiency @ 75% load	%	91.1
Class		Н
IP protection		21



#### Mechanical structure

Robust mechanical structure which permits easy access to the connections and components during routine maintenance check-ups.

#### Voltage regulator

Voltage regulation with DSR. The digital DSR controls the range of voltage, avoiding any possible trouble that can be made by unskilled personnel. The voltage accuracy is  $\pm 1\%$  in static condition with any power factor and with speed variation between 5% and +30% with reference to the rated speed.



#### Windings / Excitation system

Generator stator is wound to 2/3 pitch. This eliminates triplen (3rd, 9th, 15th ...) harmonics on the voltage waveform and is found to be the optimum design for trouble-free supply of non-linear loads. The 2/3 pitch design avoids excessive neutral currents sometimes seen with higher winding pitches. MAUX (Standard): The MAUX MeccAlte Auxiliary Winding is a separate winding within the main stators that feeds the regulator. This winding enables to take an overload of 300% forced current (short circuit maintenance) for 20 seconds. This is ideal for motor starting requirements.

#### Insulation / Impregnation

Insulation is of class H standard. Impregnation is made with premium tropicalised epoxy resins by dipping and dripping. High voltage parts are impregnated by vacuum, so the insulation level is always very good. In the high-power models, the stator windings undergo a second insulation process. Grey protection is applied on the main and exciter stator to give enhanced protection.

#### Reference standards

Alternator manufactured according to , and complies with , the most common specification such as CEI 2-3, IEC 34-1, EN 60034-1, VDE 0530, BS 4999-5000, CAN/CSA-C22.2 No14-95-No100-95.

## Genset equipment

## BASE FRAME MADE OF WELDED STEEL PROFILE, COMPLETE WITH:

- Steel base frame with support legs
- Anti-vibration mountings properly sized
- Grounding point to connect all metal parts of the generating set



## **FUEL TANK WITH THE FOLLOWING COMPONENT:**

- Filler neck
- Air breather (ventilation pipe)
- · Minimum fuel level sensor



## **PROTECTIONS:**

• Moving and rotating parts protection against accidental contacts.



## **ENGINE COMPLETE WITH:**

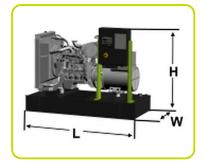
- Battery
- Liquids (no fuel)

## **EXAUST (Standard):**

• Industrial silencer (loose)



Dimensional data		
Length	(L) mm	2200
Width	(W) mm	1000
Height	(H) mm	1743
Dry weight	Kg	964
Fuel tank capacity	1	240



Autonomy		
Fuel consumption @ 75% PRP	l/h	13.44
Fuel consumption @ 100% PRP	l/h	17.91
Running time @ 75% PRP	h	17.86
Running time @ 100% PRP	h	13.40

Installation data		
Total air flow	m³/min	105.56
Exhaust gas flow @ PRP	m³/min	12.5
Exhaust gas temperature @ LTP	°C	555

Data Current		
MAX current	А	119.80
Circuit breaker	А	125

Control panel availability	
MANUAL CONTROL PANEL	MCP
AUTOMATIC CONTROL PANEL	ACP

Mounted on the genset and complete of: instrumentation, control, protection of the generating set.

## **INSTRUMENTATION (ANALOGUE)**

- Voltmeter (1 phase)
- Ammeter (1 phase)
- Hours-counter

#### **COMMANDS**

- Start/stop selector switch with key (Glow plugs preheating function also included).
- Emergency stop button

## **PROTECTION WITH ALARM**

- Low fuel level
- Battery charger failure
- · low oil pressure
- high engine temperature
- Earth Fault.

#### PROTECTIONS WITH SHUTDOWN

- · Low fuel level
- Battery charger failure
- · low oil pressure
- high engine temperature.
- Circuit breaker protection: III poles
- Emergency stop button







#### **OUT PUT PANEL MCP**

Power cables connection to Circuit Breaker.

## **ACP - Automatic control panel**

Mounted on the genset, complete with digital control unit for monitoring, control and protection of the generating set.

#### **DIGITAL INSTRUMENTATION (through AC-03)**

- · Generating set voltage (3 phases).
- · Mains voltage.
- · Generating set frequency.
- · Generating set current (3 phases).
- Battery voltage.
- Power (kVA kW kVAr).
- Power factor Cos φ.
- · Hours-counter.
- Engine speed r.p.m.
- Fuel level (%).
- Engine temperature (depending on model)

#### **COMMANDS AND OTHERS**

- Four operation modes: OFF Manual starting Automatic starting Automatic test.
- Pushbutton for forcing Mains contactor or Genset contactor.
- Push-buttons: start/stop, fault reset, up/down/page/enter selection.
- · Remote starting availability.
- · DC system disconnection switch.
- Acoustic alarm.
- · Automatic battery charger.
- RS232 Communication port.
- Settable PASSWORD for protection level.

#### **PROTECTIONS WITH ALARM**

- Engine protections: low fuel level, low oil pressure, high engine temperature.
- Genset protections: under/over voltage, overload, under/over frequency, starting failure, under/over battery voltage

#### PROTECTIONS WITH SHUTDOWN

- Engine protections: low fuel level, low oil pressure, high engine temperature,
- Genset protection: under/over voltage, overload, under/over battery voltage, battery charger failure.
- · Circuit breaker protection: III poles.
- Earth Fault included in the control unit.

#### **OTHERS PROTECTIONS**

• Emergency stop button.







#### **OUT PUT PANEL ACP**

Plinth row for connection from ACP to LTS panel.

Power cables connection to Circuit Breaker.

## Supplements:

Only Available when order

## **CONTROL PANEL SUPPLEMENT**

RCG - Various supplements for remote controls - available for models:	ACP
TLP - Various supplements for remote signals - available for models:	ACP
ADI - Adjustable Differential Intensity - available only for models:	ACP
TIF - IV Poles Circuit Breaker instead of III - available for models:	ACP MCP



## **GENSET EQUIPMENT**

AFP - Automatic Fuel Pump	ACP
7 ti i 7 tatorriadio i acri arrig	7.01

## **ENGINE SUPPLEMENTS**

PHS - Coolant Pre-Heating System - available for models: AC	ACP
---	-----

## Accessories

Items available as accessory equipment

RES - Residential silencer

FEC - Flexible Exhaust Compensator Bellow and flanges

#### LTS - LOAD TRANSFER SWITCH - Accessories ACP

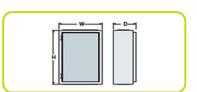
The Load Transfer Switch (LTS) panel operates the power supply changeover between the generator and the Mains in backup applications, guarantying the feeding to the load within a short period of time.

It consists of a standalone cabinet which can be installed separate from the generating set. The logic control of the power supply changeover is operated by means of the Automatic Control panel mounted on the generating set, so therefore none logic device is required on the LTS panel.



#### NOMINAL CURRENT & DIMENSIONS PANEL LTS (standard\*)

Nominal Current	Α	140
Width	(W) mm	700
Height	(H) mm	500
Depth	(D) mm	290
Weight	Kg	29
* = Available electrical power more		



Printed on 15/05/2015 (ID 1778)

