





Control Panel

The gen-set control panel has short dimensions (86x124mm, 3.4x4.9in.). It is supplied with 10mt wire shielded. Designed with the most modern technology, it is supplied inside with a microchip. The keyboard is made by polyester shockproof with grade of protection IP54 and includes:

- Hour-meter.
- Start-stop button.
- Alarm lamps and low oil pressure.
- Engine and alternator high temperature alarm lamps

Engine

• Easy access in case of maintenance to the feeding system and lubrication, of the sea/water pump and the air filter.

- Safety stop in case of low oil pressure.
- Safety stop in case high water/exhaust gas temperature.
- Double vibration dumping system.
- Oil filter.
- Oil drain pump.

Alternator

- Synchronous, 2 poles, self-regulated, brush less self-excited.
- Rotor and stator epoxy resin coated against external agents.
- Insulation class H.
- High temperature coilings protection.

Soundproof cabin

A new project engineering design with a structure of a draw piece of aluminum supporting, painted aluminum panels of high resistance to external agents.

Of limited weight and easy accessibility to the inner cabin in case of maintenance services.

IS 6.1 IS 7.1 6.1 kW 50 Hz 7.1 kW 60 Hz

THE INTERCOOLER W/A

Assures the perfect functioning of the generator independently of the external ambient temperature, therefore the alternator and the engine will work at ideal temperature optimizing the performance and reliability of the gen-set.

Engine	50 Hz	60Hz
Model	KUBOTA Z482	
Туре	Diesel 4 stroke	
Cylinders (nr.)	2	
Cylinder block material	Cast iron	
Bore (mm in.)	67 - 2,6	
Stroke (mm in.)	68 - 2,6	
Displacement (cc CID)	479 - 29,2	
Power (hp)	11,1	13,3
RPM	3000	3600
Injection system	Indirect	
Engine head material	Cast iron	
Speed governor	Centrifugal mechanical	
Lubrication system	Forced	
Engine stop system	Stop solenoid	
Fuel pump	Electric	
Fuel pump discharge (cm ft)	70 - 2,3	
Starting battery (Ah-V)	45 - 12	
Starter (kW-V)	0,7 - 12	
Max. inclination	30°	
Water pump flow (l/min gl/min.)	20 - 5,3	

Alternator	50 Hz	60Hz
Туре	Synchronous, 2-poles self excited	
Cooling	Air/water (Intercooler W/A)	
Voltage (V)	115 - 230	120 - 240
Frequency (Hz)	50	60
Amps	53 - 26,5	59,2 - 29,6
Max. power (kW)	6,1	7,1
Continuous power (kW)	5,6	6,6
Battery charger output (A-V)	10-12	
Power factor (cos ø)	1	
Insulating class	Н	
Voltage stability	±10%	
Frequency stability	±5%	

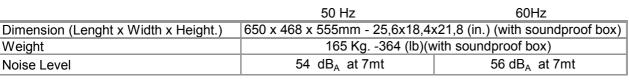
Cooling system

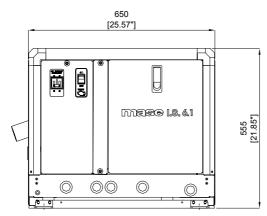
The cooling of the engine is based on a closed inner flow of coolant.

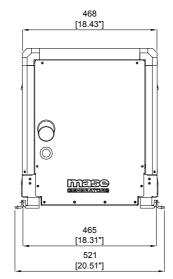
The system is based on a heat exchanger seawater/coolant type, of cupronickel, where the thermal exchange occurs between the two liquids.

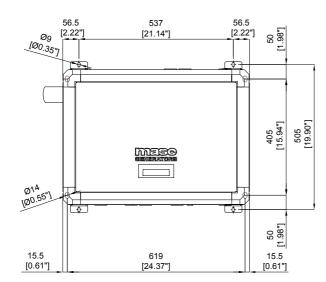
Two separate pumps contribute to the flow of the coolant and the sea water. The cooling of the air inside the gen-set is obtained through a seawater/air heat exchanger. This provides the efficacious cooling of the alternator and the optimal temperature for the best performance and reliability of the gen-set despite its on board allocation and room temperature.











This drawing is only a reference and is not indicatly for the installation. For more information, you may contact your local dealer or **mase** generators S.p.A..

mase generators S.p.A. reserves the right to change the design or specifications without notice and without any obligations or liability whatsoever For more information, you may contact your local **mase** dealer.

FITTINGS EXHAUST COMPONENTS KIT SIPHON BREAK W.G. SEPARATOR KIT



MASE GENERATORS S.p.A. Via Tortona, 345 47023 Cesena (FC) Italy Tel.+39-0547-354311 Fax.+39-0547-317555 Email : mase@masegenerators.com www : masegenerators.com