


# **ENERGY GENERATION**

# **GSW170V**



Main Features		
Frequency	Hz	50
Voltage	V	400
Power factor	cos ф	0.8
Phase and connection		3

Power Rating		
Standby power LTP	kVA	164.00
Standby power LTP	kW	131.20
Prime power PRP	kVA	154.94
Prime power PRP	kW	123.95

# Ratings definition (According to standard ISO8528 1:2005)

## PRP - Prime Power:

It is defined as being the maximum power which a generating set is capable of delivering continuously whilst supplying a variable electrical load when operated for an unlimited number of hours per year under the agreed operating conditions with the maintenance intervals and procedures being carried out as prescribed by the manufacturer. The permissible average power output over 24 h of operation shall not exceed 70 % of the prime power.

# **LTP** - Limited-Time running Power:

It is defined as the maximum power available, under the agreed operating conditions, for which the generating set is capable of delivering for up to 500 h of operation per year (whose no more than 300 for continuative use) with the maintenance intervals and procedures being carried out as prescribed by the manufacturers. No overload capability is available.

Engine specifications		
Engine manufacturer		Volvo
Model		TAD731GE
Version		50 Hz
Exhaust emission level		Stage II
Engine cooling system		Water
Nr. of cylinder and disposition		6 in line
Displacement	cm <sup>3</sup>	7150
Aspiration		Turbocharged intercooled
Speed governor		Mechanical
Prime gross power PRP	kW	138
Maximum gross power LTP	kW	153
Oil capacity	1	20
Lube oil consumption @ PRP (max)	%	0.10
Coolant capacity	1	23.8
Fuel		Diesel
Specific fuel consumption @ 75% PRP	g/kWh	216
Specific fuel consumption @ PRP	g/kWh	215
Starting system		Electric
Starting engine capability	kW	9
Electric circuit	V	12



## **ENGINE EQUIPMENT**

#### **Standards**

The engine performance corresponds to ISO 3046, BS 5514 and DIN 6271. Power output guaranteed within 0 to  $\pm$ 2% att rated ambient conditions at delivery. Ratings are based on ISO 8528. Engine speed governing in accordance with ISO 3046/IV, class A1 and ISO 8528-5 class G3

# Engine and block

- Optimized cast iron cylinder block with optimum distribution of forces
- Drop forged steel connecting rods
- Keystone top compression rings for long service life
- Replaceable valve guides and valve seats

## Fuel system

- · Washable fuel prefilter with water separator
- Fine fuel filter of disposable type
- · Rotary low-pressure fuel pump

## Lubrication system

- · Rotary displacement oil pump driven by the crankshaft
- Deep centre oil sump Oil filler on top Oil dipstick, short in front
- Integrated full flow oil cooler, side-mounted- Integrated full flow oil cooler, side-mounted

## **Cooling system**

- Belt driven, maintenance-free coolant pump with high degree of efficiency
- Efficient cooling with accurate coolant control through a water distribution duct in the cylinder block
- · Reliable thermostat with minimum pressure drop

Alternator Specifications		
Brand		Mecc Alte
Model		ECP34-2L
Voltage	V	400
Frequency	Hz	50
Power factor	cos ф	0.8
Туре		Brushless
Poles		4
Voltage regulation system		Electronic
Standard AVR		DSR
Voltage tolerance	%	1.5
Efficiency @ 75% load	%	93.5
Class		Н
IP protection		21



#### **Mechanical structure**

Robust mechanical structure which permits easy access to the connections and components during routine maintenance check-ups.

## Voltage regulator

Voltage regulation with DSR. The digital DSR controls the range of voltage, avoiding any possible trouble that can be made by unskilled personnel. The voltage accuracy is  $\pm 1\%$  in static condition with any power factor and with speed variation between 5% and  $\pm 30\%$  with reference to the rated speed.



#### Windings / Excitation system

Generator stator is wound to 2/3 pitch. This eliminates triplen (3rd, 9th, 15th ...) harmonics on the voltage waveform and is found to be the optimum design for trouble-free supply of non-linear loads. The 2/3 pitch design avoids excessive neutral currents sometimes seen with higher winding pitches. MAUX (Standard): The MAUX MeccAlte Auxiliary Winding is a separate winding within the main stators that feeds the regulator. This winding enables to take an overload of 300% forced current (short circuit maintenance) for 20 seconds. This is ideal for motor starting requirements.

#### Insulation / Impregnation

Insulation is of class H standard. Impregnation is made with premium tropicalised epoxy resins by dipping and dripping. High voltage parts are impregnated by vacuum, so the insulation level is always very good. In the high-power models, the stator windings undergo a second insulation process. Grey protection is applied on the main and exciter stator to give enhanced protection.

#### Reference standards

Alternator manufactured according to , and complies with , the most common specification such as CEI 2-3, IEC 34-1, EN 60034-1, VDE 0530, BS 4999-5000, CAN/CSA-C22.2 No14-95-No100-95.

# Genset equipment

# BASE FRAME MADE OF WELDED STEEL PROFILE, COMPLETE WITH:

- Steel base frame with support legs
- Anti-vibration mountings properly sized
- Grounding point to connect all metal parts of the generating set



# **FUEL TANK WITH THE FOLLOWING COMPONENT:**

- Filler neck
- Air breather (ventilation pipe)
- · Minimum fuel level sensor



# **PROTECTIONS:**

• Moving and rotating parts protection against accidental contacts.



# **ENGINE COMPLETE WITH:**

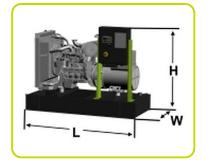
- Battery
- Liquids (no fuel)

# **EXAUST (Standard):**

• Industrial silencer (loose)



Dimensional data		
Length	(L) mm	2600
Width	(W) mm	1000
Height	(H) mm	1743
Dry weight	Kg	1704
Fuel tank capacity	I	240



Autonomy		
Running time @ 75% PRP	h	8.94
Running time @ 100% PRP	h	6.80

Installation data		
Total air flow	m³/min	NaN
Exhaust gas flow @ PRP	m³/min	27.5
Exhaust gas temperature @ LTP	°C	540

Data Current		
Battery capacity	Ah	140
MAX current	А	236.72
Circuit breaker	А	250

Control panel availability	
MANUAL CONTROL PANEL	MCP
AUTOMATIC CONTROL PANEL	ACP
MODULAR PARALLEL PANEL	MPP

Mounted on the genset and complete of: instrumentation, control, protection of the generating set.

# **INSTRUMENTATION (ANALOGUE)**

- Voltmeter (1 phase)
- Ammeter (1 phase)
- Hours-counter

#### **COMMANDS**

- Start/stop selector switch with key (Glow plugs preheating function also included).
- Emergency stop button

# **PROTECTION WITH ALARM**

- Low fuel level
- Battery charger failure
- · low oil pressure
- high engine temperature
- Earth Fault.

## PROTECTIONS WITH SHUTDOWN

- · Low fuel level
- Battery charger failure
- · low oil pressure
- high engine temperature.
- · Circuit breaker protection: III poles
- Emergency stop button







## **OUT PUT PANEL MCP**

Power cables connection to Circuit Breaker.

# **ACP - Automatic control panel**

Mounted on the genset, complete with digital control unit for monitoring, control and protection of the generating set.

#### **DIGITAL INSTRUMENTATION (through AC-03)**

- · Generating set voltage (3 phases).
- · Mains voltage.
- · Generating set frequency.
- Generating set current (3 phases).
- Battery voltage.
- Power (kVA kW kVAr).
- Power factor Cos φ.
- · Hours-counter.
- Engine speed r.p.m.
- Fuel level (%).
- Engine temperature (depending on model)

#### **COMMANDS AND OTHERS**

- Four operation modes: OFF Manual starting Automatic starting Automatic test.
- Pushbutton for forcing Mains contactor or Genset contactor.
- Push-buttons: start/stop, fault reset, up/down/page/enter selection.
- · Remote starting availability.
- DC system disconnection switch.
- · Acoustic alarm.
- · Automatic battery charger.
- RS232 Communication port.
- Settable PASSWORD for protection level.

#### **PROTECTIONS WITH ALARM**

- Engine protections: low fuel level, low oil pressure, high engine temperature.
- Genset protections: under/over voltage, overload, under/over frequency, starting failure, under/over battery voltage

#### PROTECTIONS WITH SHUTDOWN

- Engine protections: low fuel level, low oil pressure, high engine temperature,
- Genset protection: under/over voltage, overload, under/over battery voltage, battery charger failure.
- · Circuit breaker protection: III poles.
- Earth Fault included in the control unit.

#### **OTHERS PROTECTIONS**

• Emergency stop button.







#### **OUT PUT PANEL ACP**

Plinth row for connection from ACP to LTS panel.

Power cables connection to Circuit Breaker.

# MPP - Modular parallel panel

Mounted on the genset, complete with digital control unit IG-NTC for monitoring, control, protection and load sharing for both single and multiple gen-sets operating in standby or parallel modes (up to 32 gen-sets in island).

#### **DIGITAL INSTRUMENTATION (through IG-NTC control unit)**

- · Mains: voltage, Intensity, Frequency.
- · Mains kW kVAr -Power factor Cos f.
- · Genereting set voltage (3 phases).
- · Generating set frequency.
- Generating set current (3 phases).
- Generating set Power (kVA kW kVAr).
- Generating set Power factor Cos f.
- · Generating set kWh and kVAh.
- · Battery voltage.
- · Hours-counter.
- Engine speed r.p.m.
- Fuel level (%).
- Engine temperature (depending on model).
  Off Messar Aleperature (depending on model).
  Graphical display 128x64 pixels.

- Operation modes: OFF AMF function Single Parallel to mains Island application -Single Parallel to Mains AMF application - Mulitple parallel genset Island application.
- Pushbutton for forcing Mains Breaker/contactor or Genset Breaker/contactor.
- Push-buttons: start/stop, fault reset, up/down/page/enter selection.
- Multiple parallel and Power Management operation with digital load AVR sharing.
- Automatic synchronizing and power control (via speed governoer or ECU)
- Baseload Import/Export and Peak shaving
- Voltage and PF control (AVR).
- Configurable digital I/O (12/12) and analogue inputs (3).
- Integrate PLC programmable functions.Event-based history (up to 500records).
- Selectable measurment range 120/277V and 0-1/0-5A.
- Remote starting and Blocking signal availability.
- · DC system disconnection switch.
- · Acoustic alarm.
- · Automatic battery charger.
- 2xRS232/RS485/USB Comuncation ports.
- Setable PASSWORD for protection level.

## PROTECTION WITH ALARM AND SHUTDOWN

- Engine protections: low fuel level, low oil pressure, high engine temperature.
- · Genset protections: under/over voltage, overload, under/over frequency, starting failure, under/over battery voltage
- · Others: overcurrent, shortcircuit, reverse power, Earth fault

#### OTHERS PROTECTION:

- Circuit breaker protection: IV poles Motorized.
- Emergency stop button.

#### **OUT PUT PANEL MPP**

Multi-pin connectors (in and out ) for parallel with other generators	n	2
Connecting cable with 2 connectors multipin (length 10m)	n	1
ETB External terminal board	,	ETB







# Supplements:

Only Available when order

# **CONTROL PANEL SUPPLEMENT**

RCG - Various supplements for remote controls - available for models:	ACP MPP
TLP - Various supplements for remote signals - available for models:	ACP MPP
ADI - Adjustable Differential Intensity - available only for models:	ACP
TIF - IV Poles Circuit Breaker instead of III - available for models:	ACP MCP



# **GENSET EQUIPMENT**

AED Automotic Fuel Dump	ACP MPP
AFP - Automatic Fuel Pump	ACP IVIPP

# **ENGINE SUPPLEMENTS**

PHS - Coolant Pre-Heating System - available for models:	ACP MPP
EEG - Engine Electronic Governor	_

# Accessories

Items available as accessory equipment

RES - Residential silencer

FEC - Flexible Exhaust Compensator Bellow and flanges

#### LTS - LOAD TRANSFER SWITCH - Accessories ACP

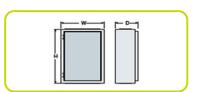
Automatic under-load change-over (AC22, AC23) from and to any of positions "1", "0", "2" both electrical and manual (emergency change-over), transfer function with direct transition from position "1" to position "2" and vice versa.

- Safety: locking by padlock preventing any electrical or manual operation, key lock for the selection of electrical or manual operation. Quick operating time from pos. "1" to "2" and vice versa.
- Easy and fast electrical connections by means of terminal blocks of quick connection type.
- Conformity to standards: IEC 60947-1 IEC 60947-3, CEI EN 60947-1 / CEI EN 60947-3IEC 439-1, CEI EN 60439-1IEC 204-1, CEI EN 60204-1, VDE 0660 Teil 107



## **NOMINAL CURRENT & DIMENSIONS PANEL LTS (standard\*)**

Nominal Current	Α	250
Width	(W) mm	600
Height	(H) mm	400
Depth	(D) mm	200
* = Available electrical power more		



Printed on 14/05/2015 (ID 1498)

