

# GDW360V/FS3A



Power Rating		
Emergency Standby Power ESP	kVA	357.6
Emergency Standby Power ESP	kW	286.1
Prime power PRP	kVA	326.1
Prime power PRP	kW	260.9
Voltage	V	400/230
Frequency	Hz	50
Power factor	cos φ	0.8
Phases		3
Fuel		Diesel



### Ratings definition (ISO-8528)

**ESP** - Emergency Standby Power: It is the maximum power available during a variable electrical power sequence, under the stated operating conditions, for which a generating set is capable of delivering in the event of a utility power outage or under test conditions for up to 200 h of operation per year with the maintenance intervals and procedures being carried out as prescribed by the manufacturers. The permissible average power output over 24 h of operation shall not exceed 70 % of the ESP. PRP - Prime Power:

It is defined as being the maximum power which a generating set is capable of delivering continuously whilst supplying a variable electrical load when operated for an unlimited number of hours per year under the agreed operating conditions with the maintenance intervals and procedures being carried out as prescribed by the manufacturer. The permissible average power output over 24 h of operation shall not exceed 70 % of the prime power.

G2 class load acceptance in accordance with ISO 8528-5:2013 Higher performance classes check upon request.

### Gensets are compliant with EC mark which includes the following directives: • 2006/42/CE Machinery safety.

2014/30/UE Electromagnetic compatibility.

• 2014/35/UE electrical equipment designed for use within certain voltage limits

• 2000/14/EC Sound Power level. Noise emissions outdoor equipment. (amended by 2005/88/EC) - If applicable

• 97/68/EC Emissions of gaseous and particulate pollutants. (amended by 2002/88/EC & 2004/26/EC) -If applicable • EN 12100, EN 13857, EN 60204

Company with quality certification ISO 9001



\_ \_ \_

\_

\_ \_ \_

Engine specifications		
Engine brand		Volvo
Model		TAD1351GE
Operation Speed Nominal	rpm	1500
Engine cooling system		Water
Exhaust emission level		Stage IIIA
Nr. of cylinder and disposition		6 in line
Displacement	CM <sup>3</sup>	12780
Aspiration	Туре	Turbocharged
Speed governor		Electronic
Gross Engine Power ESP	kWm	313
Gross Engine Power PRP	kWm	286
Fan Power	kWm	7
Fan Air flow	m³/min	396
Total Oil capacity	I	36
Lube oil consumption PRP (max)	% fuel consumption	0.1
Total Coolant capacity	I	24
Fuel		Diesel
Specific Fuel consumption 75% PRP	g/kWh	204
Starting system		Electric
Electric circuit	V	24



Alternator specifications		
Alternator brand		Mecc alte
Model		ECO38 2L4 C
Winding		Standard
Winding Connections	Туре	Series Star
Frequency	Hz	50
Voltage	V	400
Phases		3
Power factor	cos φ	0.8
Stand-by rating 27°C	kVA	370
Continuous Nominal Rating 40°C	kVA	350
Efficiency @ 100% of load	%	93.5
Туре		Brushless
Poles		4
Voltage tolerance	%	1
Class		Н
IP protection		23



Installation data		
Cooling air	m³/min	450
Exhaust gas flow PRP	m³/min	54.8
Exhaust gas temperature	°C	500
Fuel consumption 75% PRP	l/h	52.42
Fuel consumption 100% PRP	l/h	68.10



### Fuel Tank - Options Available:

**PFT** Plastic Fuel Tank

MFT-L EXTRA Weight

•

8PFT Fuel tank capacity

To be ordered with equipment (when necessary)		
AUTONOMY		
8PFT Running time 75% PRP	h	12.40
MFT-XS Running time 75% PRP	h	9.54
MFT-S Running time 75% PRP	h	12.40
MFT-M Running time 75% PRP	h	38.15
MFT-L Running time 75% PRP	h	76.31



- 儿	_	тЛ	-	

8PFT Fuel tank location		Internal
MFT Metal Fuel Tank	Туре	XS
MFT-XS Fuel tank capacity	I	500
MFT-XS Fuel tank location		Internal
MFT Metal Fuel Tank	Туре	S
MFT-S Fuel tank capacity	Ι	650
MFT-S Fuel tank location		Internal

Туре

I

8

650

1172

Kg

•		
MFT Metal Fuel Tank	Туре	Μ
MFT-M Fuel tank capacity	I	2000
MFT-M Fuel tank location		With sub-base
MFT-M EXTRA Length (only for open versions)	mm	689
MFT-M EXTRA Height	mm	448
MFT-M EXTRA Weight	Kg	813
MFT Metal Fuel Tank	Туре	L
MFT-L Fuel tank capacity	I	4000
MFT-L Fuel tank location		With sub-base
MFT-L EXTRA Length (only for open versions)	mm	689
MFT-L EXTRA Height	mm	860



Electrical Data		
Battery Voltage	V	24
Genset Voltage	V	400/230
Frequency	Hz	50
Phases		3
Power Factor	cos φ	0.8
Max current	А	516
Nominal current	А	471
Circuit breaker	А	630



Control panel - Options Available:	
AUTOMATIC CONTROL PANEL	ACP
MODULAR PARALLEL PANEL	MPP

## **ACP - AUTOMATIC CONTROL PANEL**

- Auto Mains Failure (AMF) function
- Gen-set controller for single genset operating in standby or prime power modes
- Full gen-set monitoring and protection
- Detailed event and performance log with time and date •
- Wide range of remote control modules available as option
- Wide range of I/O expansion modules available as option

Power supply by terminal bus bar

### **MPP - MODULAR PARALLEL PANEL**

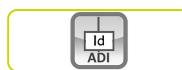
- · Modular parallel panel allows the genset to work in parallel (up to 32 gen-sets)
- Easy switching between parallel to mains or multiple genset applications
- Full gen-set monitoring and protection
- Detailed event and performance log with time and date
  Wide range of communication and connection capabilities available

Power supply by terminal bus bar

### **CONTROL PANEL - Optional Equipment:**

**Differential Protection** 

ADI







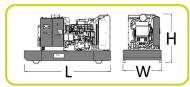


(I

### **OPEN VERSION**

- · Baseframe made of welded steel profile
- Anti-vibration mountings properly sized
- Screwed support legs •
- ٠ Hole for handling by crane
- Moving and rotating parts protection against accidental contact
- Grounding point to connect all metal parts to ground





### **Dimensional data Open Version**

Length	(L) mm	3311
Width	(W) mm	1460
Height	(H) mm	1994

Weight	Kg	3279

### **OPTIONS AVAILABLE (ONLY FOR OPEN VERSION)**

Industrial Exhaust System	IES
Residential Exhaust System	RES
Critical Exhaust System	CES

### CANOPY VERSION

- · Weatherproof Enclosure made of galvanized sheet metal allows to protect genset from corrosion and aggressive condition
- · Soundproofed enclosure tanks to high quality soundproof material and residential silencer, allows to have low noise emission level
- · Big large lateral doors allows an easy service and maintenance operation
- Doors equipped with key lockable handles
- Baseframe made of welded steel profile ٠
- Anti-vibration mountings properly sized •
- · Screwed support legs
- Hole for handling by crane
- Moving and rotating parts protection against accidental contact •
- · Grounding point to connect all metal parts to ground

### **Dimensional data Canopy Version**

Length	(L) mm	4000
Width	(W) mm	1460
Height	(H) mm	2147

Weight	Kg	4015

### **Noise Level Canopy Version**

Guaranteed noise level (LWA)	dB(A)	97
Noise pressure level @ 1 m	dB(A)	78
Noise pressure level @ 7 m	dB(A)	68



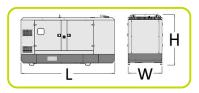
# www.pramac.com



RES

CES

IES

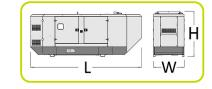


### **CANOPY EXTRA SILENT VERSION**

- Extra silent Enclosure with low noise emission, suitable for installation near city centre and in any place where severe noise emission restriction are present
- Extra Silent Enclosure guarantee very low noise emission thanks to an additional soundproofing modules, high quality soundproof material and residential silencer installed inside the enclosure
- Weatherproof Enclosure made of galvanized sheet metal allows to protect genset from corrosion and aggressive condition
- · Big large lateral doors allows an easy service and maintenance operation
- Doors equipped with key lockable handles
- Baseframe made of welded steel profile
- Anti-vibration mountings properly sized
- Screwed support legs
- Hole in the baseframe for handling by crane
- Moving and rotating parts protection against accidental contact
- Grounding point to connect all metal parts to ground

### Dimensional data Canopy (Extra Silent Enclosure)

(L) mm	5286
(W) mm	1460
(H) mm	2147
	(W) mm



4385

Kg

Weight			

### Noise Level Canopy (Extra Silent Enclosure)

Guaranteed noise level (LWA)	dB(A)	94
Noise pressure level @ 1 m	dB(A)	74
Noise pressure level @ 7 m	dB(A)	64



RI P

### **OPTIONS AVAILABLE (ONLY FOR CANOPY VERSIONS)**

Roof lifting Point	RLP

OPTIONAL FEATURES	
To be ordered with equipment (when necessary)	:
Pre-Heating System	PHS
Air Shut-Off Valve	ASV
Heavy-Duty Air Filter	HDF
Water Separator Filter	WSP
Exhaust Spark Arrestor	ESA
Hot Parts Protection	HPP
Alternator Winding Total Protection	WTP
Alternator anti-condensation heater	ACH
Galvanized skid base with fork lift point	GSB

The information is aligned with the Data file at the time of download. Printed on 12/08/2022 (ID 13586)

 $@2022 \mid \mathsf{PR} \ \mathsf{INDUSTRIAL} \ \mathsf{s.r.l.} \mid \mathsf{All} \ \mathsf{rights} \ \mathsf{reserved} \mid \mathsf{Image} \ \mathsf{shown} \ \mathsf{may} \ \mathsf{not} \ \mathsf{reflect} \ \mathsf{actual} \ \mathsf{package}.$  Specifications subject to change without notice



RLF

